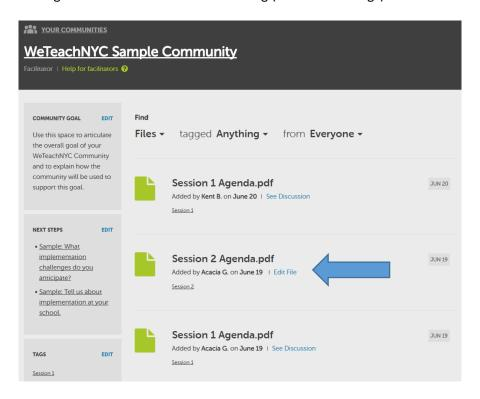


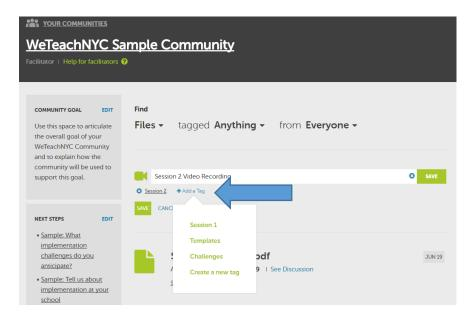


Adding a Tag to an Existing File or Video

If you have an existing file or video and want to add a tag (or additional tags) select 'Edit File'.



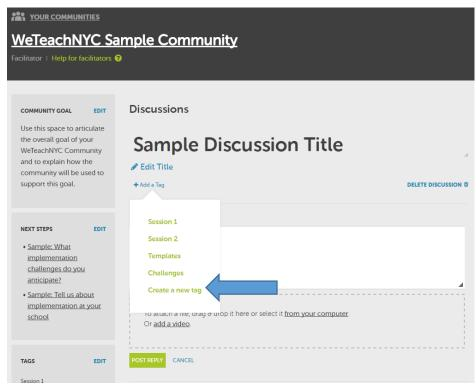
Then click '+ Add a Tag'. You will be prompted to select from a list of existing tags.







If you need to create a new tag for this discussion, you can select 'Create a new tag' from the dropdown menu.



Then click '+ Create a new tag' and type the name of the tag in the box provided. Then click 'Create Tag'.







Then go back to the discussion and click '+ Add a Tag' under the discussion title and the dropdown menu with your new tag will appear. Click on that tag to associate it with this discussion.



Facilitator Tip:



All discussions, files or videos should have at least one tag so community members can easily find the content they need. Adding multiple tags to a file, video, or discussion provides multiple access points for community members.